



- Visit https://ulm.onlineuu.in
- Enter your User ID (Learner ID)
- Enter Password
- Enter Captcha (as mentioned)
- Click on LOGIN



Note:

Please check your registered email ID for your User ID and Password.

ULMS Dashboard















Student Name

Learner ID

Personal Email ID Contact No. **Father Name** Mother Name D.O.B. Program Semester





Scheme & Syllabus



ID Card



Fee Receipt



Fee Submission





Question & Query





Click Here for Guidline Click here to access Library



Tutorial for ULMS of Online Uttaranchal University

30/01/2023

Bulletin Newsletter, published by the Knowledge Resource Centre of Uttaranchal University

30/01/2023

Frequently Asked Questions (FAQs)

30/01/2023

Equivalence of Degree obtained through Online mode with Degree obtained through Conventional/Regular mode

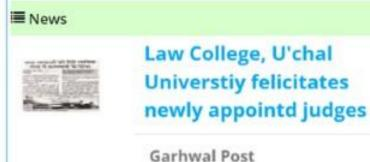
30/01/2023

Master of Computer Applications (MCA) - Program Brochure





Click here to Register



More.















Announcement / Notification



Announcement / Notification

30/01/2023

Equivalence of Degree obtained through Online mode with Degree obtained through Conventional/Regular mode

30/01/2023

Master of Computer Applications (MCA) - Program Brochure

30/01/2023

Master of Business Administration (MBA) - Program Brochure

30/01/2023

Bachelor of Business Administration (BBA) - Program Brochure

30/01/2023

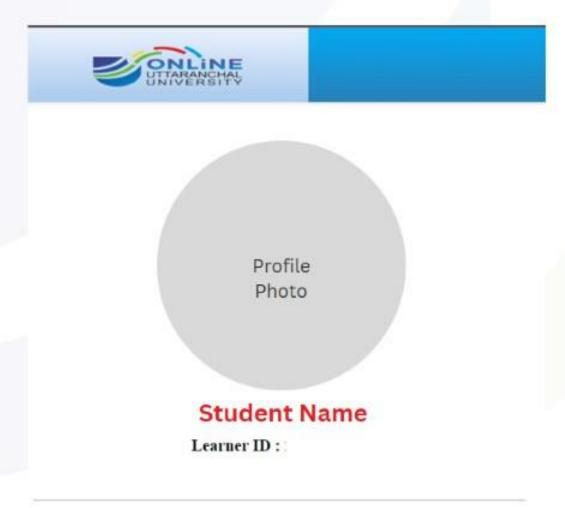
You are advised to check frequently this section as University announces all important dates and schedules here.

There are important links and documents are also made available in this section and you are advised to go through them carefully.

Notifications related to Assignments, Expert sessions, Examination, and Results will be published in this section

Learner Profile



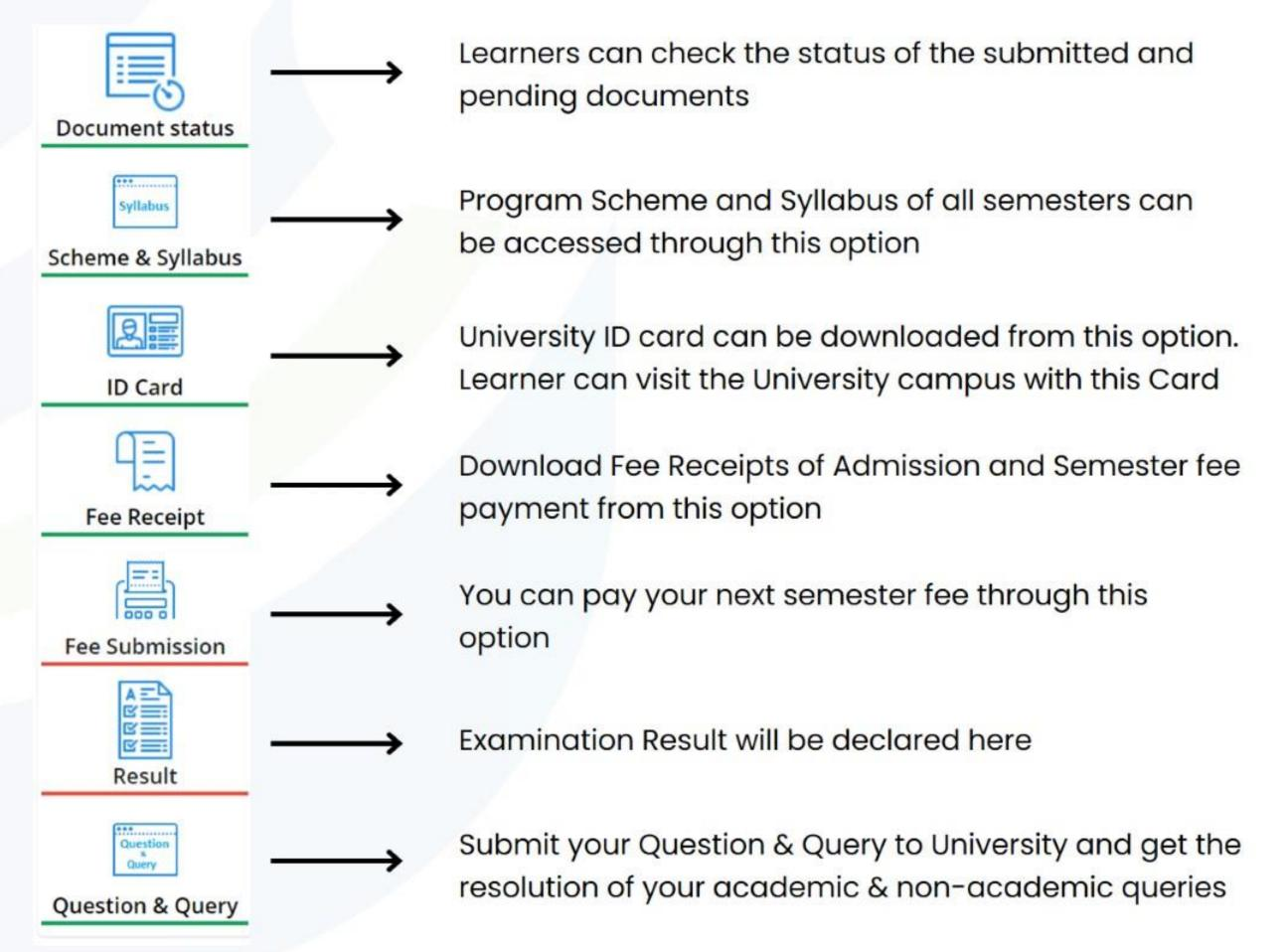


Pers	sonal Email II	D	
Con	tact No.		
Fath	ner Name		
Mot	her Name		
D.O.	.В.		
Cou	rse		
Sem	ester		

- Learner profile shows the details that candidate has submitted at the time of admission
- These details are important for the University and the learners are advised to keep updated these details in the University's record
- Learners are advised to check the details and contact the helpdesk team if there is any error found
- Your Photograph will be printed on Degree certificate,
 so check whether it is correctly uploaded
- University will contact the learner on the submitted
 Emai ID & Contact No.


Dashboard Menu





e-Library





Knimbus Library is a one-stop solution with rich features and user-friendly digital library through which users can seamlessly access digital resources anytime, anywhere, and on any device. Knimbus is the leading digital library platform used by reputed institutions.

Uttaranchal Univerity provides Knimbus e-library subscription Free to the Online Degree learner.

- Click on the Knimbus logo to visit the Knimbus Digital Library
- Kindly go through the Guidelines

Skill Enhancement Certification





Click here to Register

Uttaranchal University's learners will get access to **Infosys Springboard** courses.

It is an e-Learning platform and learners can advance their skills by learning various skill enhancement courses online.

"Advance your skills and get certified"

- Click on the Registration link
- Check your details and Submit
- Credentials of the Infosys Springboard platform will be shared with you through email

Learning Management System (LMS)





Uttaranchal University's LMS is a cloud-based technology platform that helps to deliver academic services online and learners can study from anywhere at anytime.

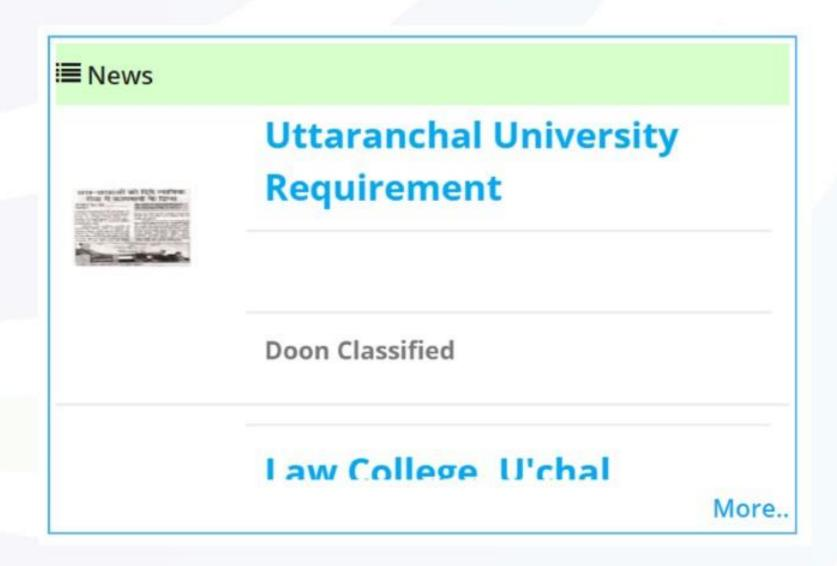
E-Learning includes a variety of content, viz- video lecture session, content presentation, assessment/test, assignment submission and evaluation, surveys, reading materials/articles, multiple choice question answers, and more as per the benefit of the learners.

LMS is the core technology used by the University's Learning and Development department to manage training and teaching programs optimally. The main benefit of an efficient LMS is the development of knowledge amongst learners based on their unique needs.

Click on the LMS logo to visit the LMS page

University News





Keep getting updates on Uttaranchal University's achievements and requirements with the dedicated News section.

- Click on the headlines to read more about the news
- For more news, click on the More link mentioned in the bottom right corner

Document Status





Step-1

	G cand	date)			
Li	st of	pending Document of Student			
	0	Pending Document	Upload Document		
		x	×		
1	0	ID Proof (Aadhar Card, Driving License, etc.,)	Uploaded		
2	0	High School Marksheet	Uploaded		
3		Photo	Uploaded		
4		Intermediate Marksheet	Uploaded		
			Page 1 of 1		

Click on the **Document Status** icon and check whether you have submitted all required eligibility documents.

If you have submitted all the required documents then it will show Uploaded against the document name; else you have to upload the scanned copy of the original document by selecting the check box and clicking on the Upload button.

Program Scheme & Syllabus



Syllabus

Scheme & Syllabus

Step-1

SCHEME AND SYLLABUS (OL)



UTTARANCHAL UNIVERSITY

Established vide Uttaranchal University Act, 2012, Uttarakhand Act No. 11 of 2013) Premnagar-248007, Dehradun, Uttarakhand, INDIA

BA (OL) Scheme & Syllabus

FirstSemester

CourseCode	Type	Title of the Course	Credit	
OBA-111	Core Course	Introduction to Sociology	4	
OBA-112 Core Course Managerial Economics			4	
OBA-113 Core Course Basic Psychology				
OBA-114	IA-114 Core Course English I			
OBA-115	Ability Enhancement CompulsoryCourse(AECC)	Environmental science	2	
OBA-116	Skill Enhancement Course	WritingSkills	2	
		TotalCredits	20	

Second Semester

CourseCode	Type	Title of the Course	Credits
OR4-171	Fore Fourse	Fnalish II	4

Step - 2

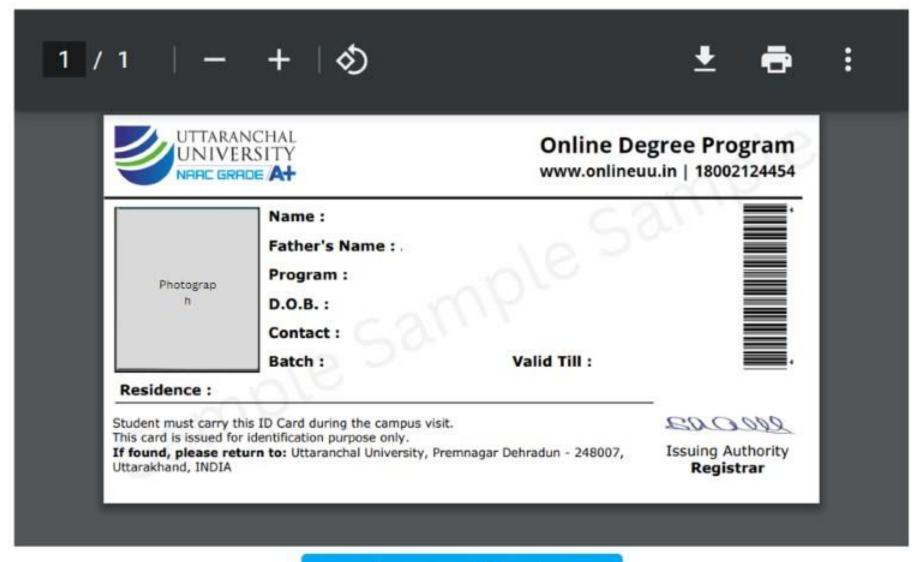
Click on the **Scheme & Syllabus** icon and read your Program Scheme, Syllabus, Objective of the course, Reference and Text Books for all semesters

Note: Program Scheme & Syllabus may change depending on the academic development and it will be notified

University ID Card







Click on the **ID Card** icon to view and download the University ID card.

Note: Students must carry this ID Card during the campus visit. This card is issued for identification purpose only.

Download ID Card

Step - 2

Fee Payment Receipt



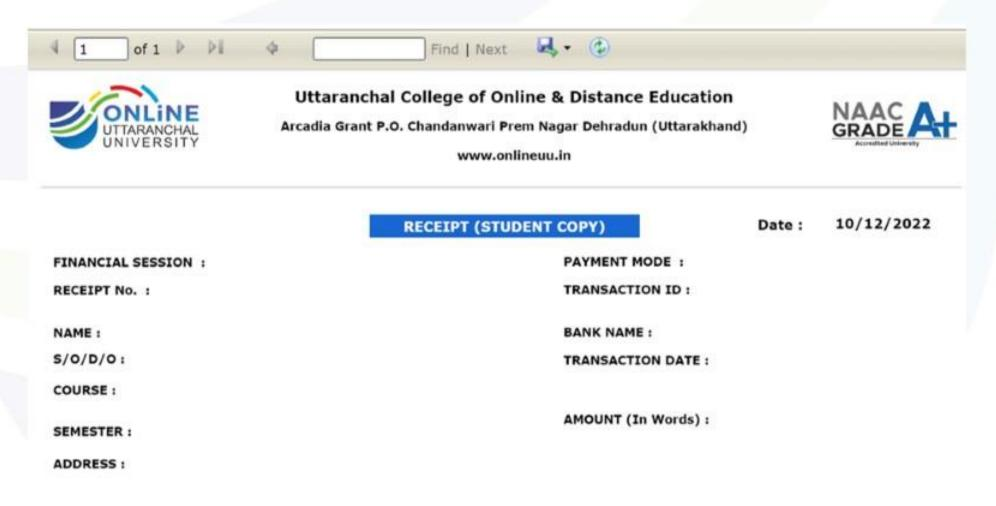


Fee Submission Details

	View	Receipt No.	Receipt Date	Amount
		x	x	x
1	View	242200	2022-12-10T00:00:00	8,000.00

Step-1

Step-2



Click on the Fee Receipt	icon	to	view	and	download
the fee payment receipts	5.				

Click on the **View** link as it is shown in **Step-2** and then click on the **Save** button as it is shown in **Step-3** to download the receipt

Note: This fee receipt has been sent to the registered email id of the learner after the fee payment

FEE HEAD AMOUNT TO PAY (Rs.) DEPOSITED AMOUNT (Rs.)

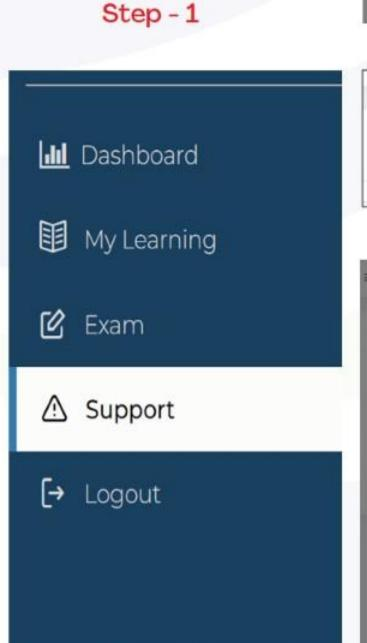
Excess Amount 0.00 8000.00

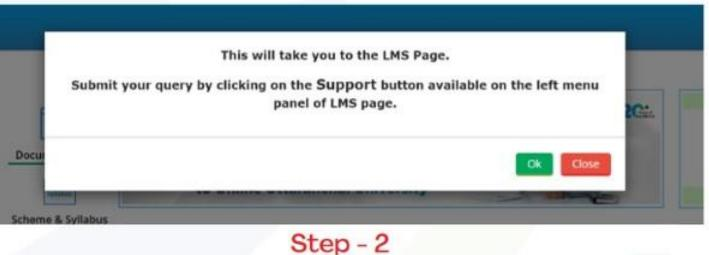
TOTAL AMOUNT TO PAY (Rs.): 0.00

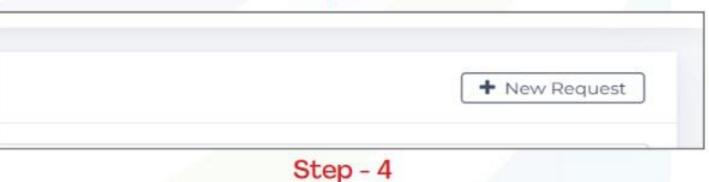
Question & Query











The second secon		
You can post a question or log a request with Support	Quick Help? For any technical, non-technical,	
Select Category	LMS & Student Portal related is please create support request.	
Title	Category: Represent Ticket Type & Subtype.	
Title	Attachment:	
Description	Max-length:150 chers You can attach a file. For quick response provide reference screen	
Description	or image of the issue	
Attach File	Max-length:500 chars	
Choose File No file chosen		
File size < 300kb, unly jpg, ging, prif allowed		
	Submit Cancel	
SUMMISSING STATE		

Step 1: Click on the **Question & Query** icon mentioned on the home page

Step 2: Click on the OK button (It will take you to the LMS Page)

Step 3: Click on the **Support** option available on the left menu

Step 4: Click on the + New Request button

Step 5: Select the Category, Type Title, and Description of the Issue. You can also upload the proof document in the Attach File option. Click on **Submit**

You are advised to use this process only for any query and support

Virtual Tour of Uttaranchal University





Step-1

Bird Eye View Main Galte Reception Chancellor's Secretariat Changeson's Office Board Room Admission Centire Central Library Reading

Step - 2

Let us take you through the vibrant campus of Uttaranchal University, Dehradun. A University with 20+ years of excellence and a prestigious A+ Grade by the NAAC.

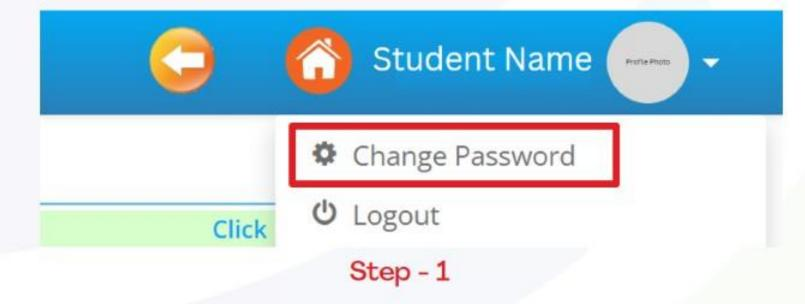
Uttaranchal University is the first private university in the State of Uttarakhand to receive "NAAC A+" Grade in the first cycle of Accreditation, which now firmly positions as among the top 5% University of India.

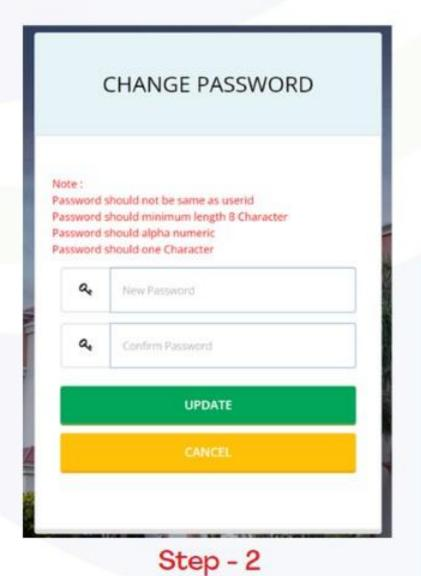
Step 1: Click on the 360-degree virtual tour icon on the home page (bottom of the page) and a new page will be opened

Step 2: Select the Layouts mentioned on the screen and click on the Location and Direction icons to roam virtually in the Uttaranchal University

How to Change Password







Step 1: Click on the drop down button () on the top right corner of the homepage and select Change Password

Step 2: Read the instruction carefully and type your New Password in both fields and click on **Update** button



For any academic support, you are advised to follow the below mentioned processes only

- ★ Submit your query/question/doubt through the *Question & Query* option available in the **ULMS** (ulm.onlineuu.in) Please <u>Click Here</u> for the step-by-step process of the ULMS portal
- You can connect on the Toll-free number **08071176059** to speak to our academic support team

Happy Learning







helpdesk@onlineuu.in admissions@onlineuu.in www.onlineuu.in | ulm.onlineuu.in